

Ministry of Health and Sports (Myanmar) Department of Public Health Central Epidemiology Unit

(11 August 2020)

Situation Report - 126

Coronavirus Disease 2019 (COVID-19)

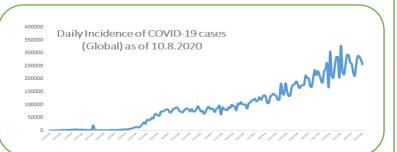
Data as reported by States and Regions by 10:00 PM MST 10 August 2020

Global Situation (WHO situation report - 203) data as of 14:30 MST 10 August 2020

Confirmed cases 19,718,030

Deaths 728,013

Case Fatality Rate 3.7 %



Myanmar Situation

Total Tested

127,726

Confirmed Cases 360

Negative

127,366

Recovered 313

86.9% of Confirmed cases

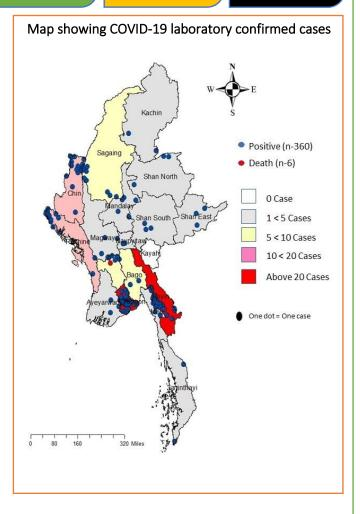
Active **11**

11.4% of Confirmed cases

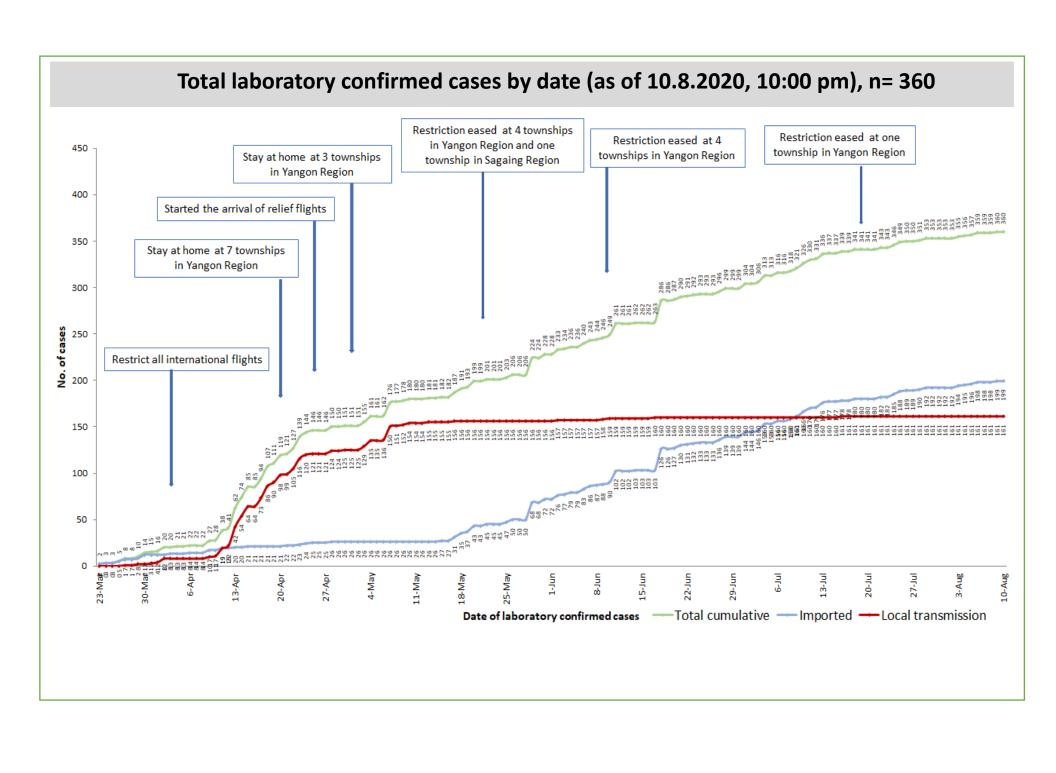
Death 6

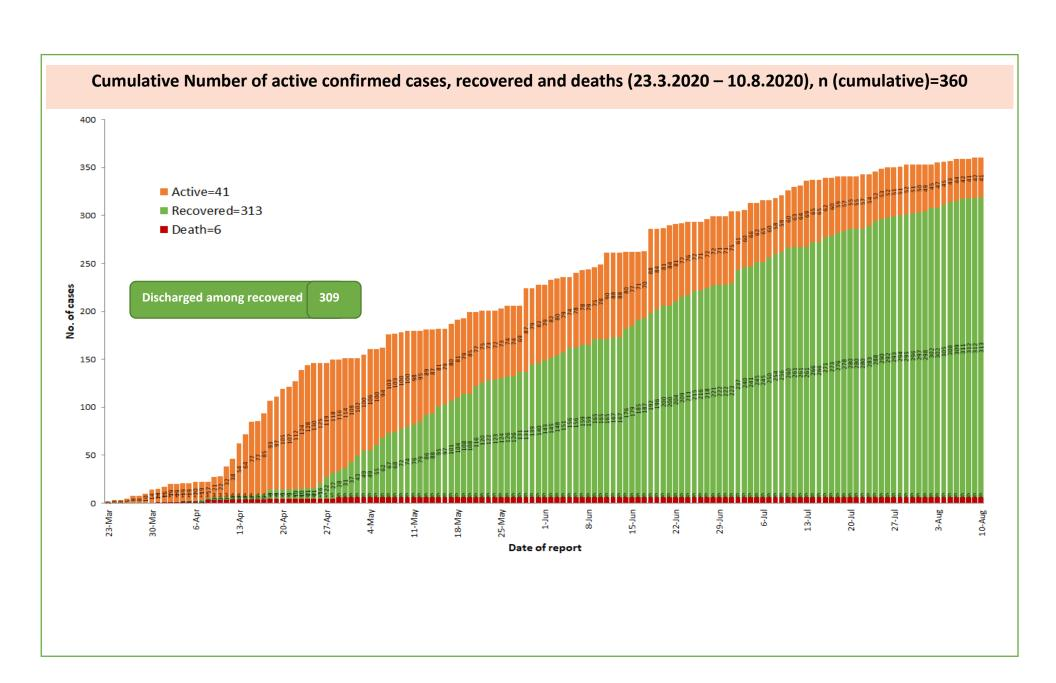
1.7% of Confirmed cases

No	State/Region	COVID –19 Confirmed case	Recovered	Deaths
1	Yangon	253	217(1 New)	5
2	Kayin	29		
3	Chin	17 11		-
4	Rakhine	16	16	-
5	Sagaing	9	9	-
6	Bago	9	8	1
7	Shan (South)	4 4		-
8	Mandalay	4	4	-
9	Shan (East)	3	3	-
10	Shan (North)	3	3	-
11	Magway	3	3	-
12	Naypyitaw	2	2	-
13	Ayeyarwaddy	2	2	-
14	Kachin	2	2	-
15	Mon	2	2	-
16	Thanintharyi	2	1	-
17	Kayah	-	-	-
Total		360	313(1 New)	6

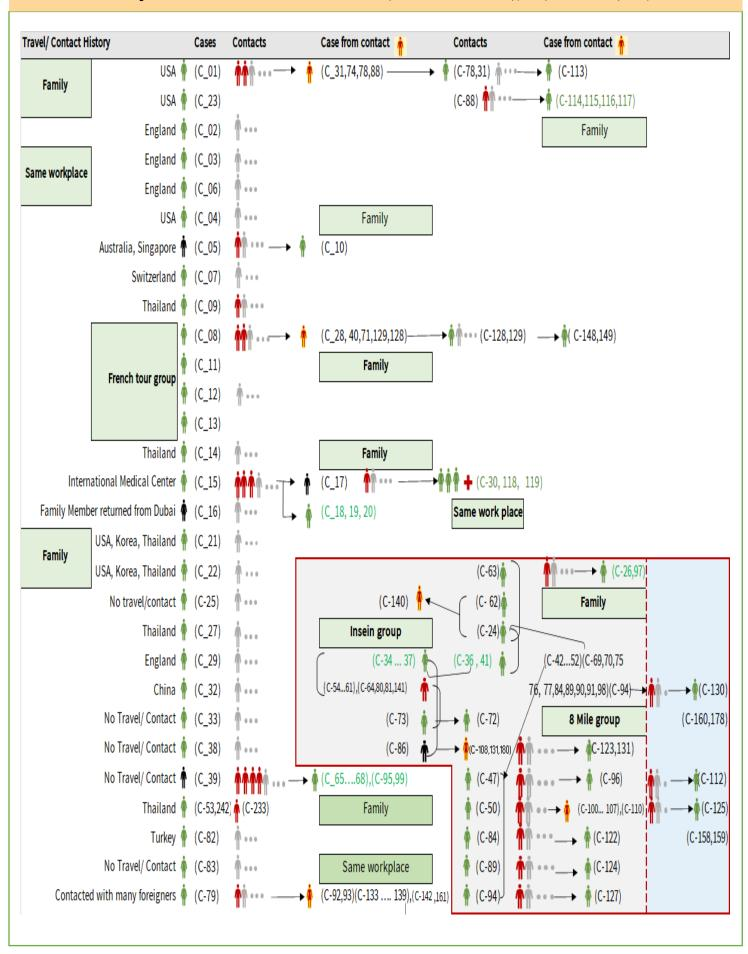


COVID-19 confirmed cases by types of transmissions (as of 10.8.2020, 10:00 pm) n=360 Local Imported 35 transmission Total Total Nationality deaths cases Total Total Death Death cases cases 30 Myanmar 193 160 5 353 6 3 3 French 1 1 Switzerland 25 Malaysian Italian 1 1 No. of cases Indian 1 1 5 Total 199 1 161 360 6 10 30-Apr 2-May 6-May 10-May 11-May 11-May 11-May 11-May 12-May 22-May 22-May 22-May 22-May 22-May 22-May 22-May 23-Lun 3-Jun 3-Jun 11-Jun 11-Jun 11-Jun 11-Jun 11-Jun 25-Jun 27-Jun 27-Jun 27-Jun 27-Jun 27-Jun 27-Jun Week-13 | week - 14 | Week-15 | Week - 16 | Week - 17 | Week-18 | Week-19 | Week-19 | Week-20 | Week-21 | Week-22 | Week - 23 | Week - 24 | Week - 25 | Week-26 | Week-27 | Week-28 | Week - 28 | Week - 29 | Week - 30 | Week - 31 | Week - 32 | Week Date of laboratory confirmed cases ■ Local transmission ■ Imported






Summary of COVID-19 confirmed cases (as of 10.8.2020), n (contacts)= 5,789



Summary of COVID-19 confirmed cases (as of 10.8.2020), n (contacts)= 5,789



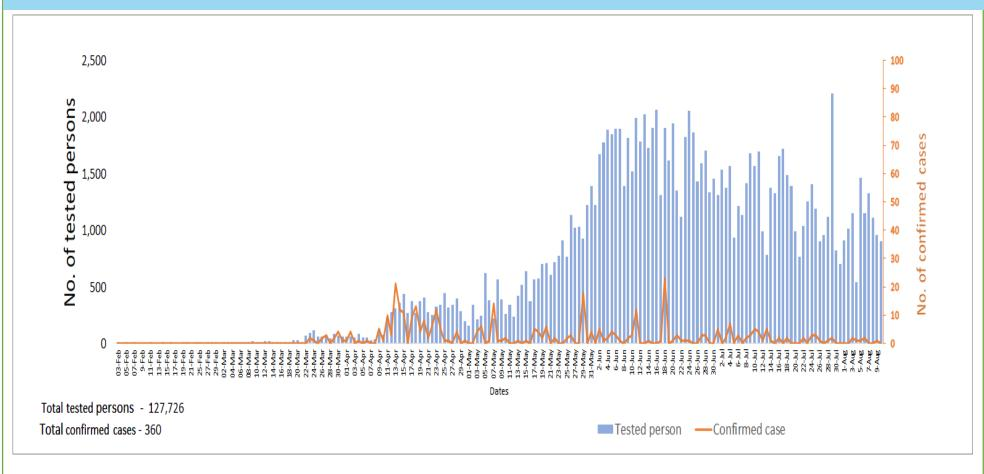
Summary of current situation				
Туре	New (9.8.2020-10.8.2020)	Total (on 10.8.2020)		
Suspected and Person Under Investigation (PUI)	14	122		
Hospital Quarantine	6	35		
Facility Quarantine	1,150	19,870		

Person under Investigation (PUI) by State/Region hospitals (31.1.2020 – 10.8.2020) n= 6,969

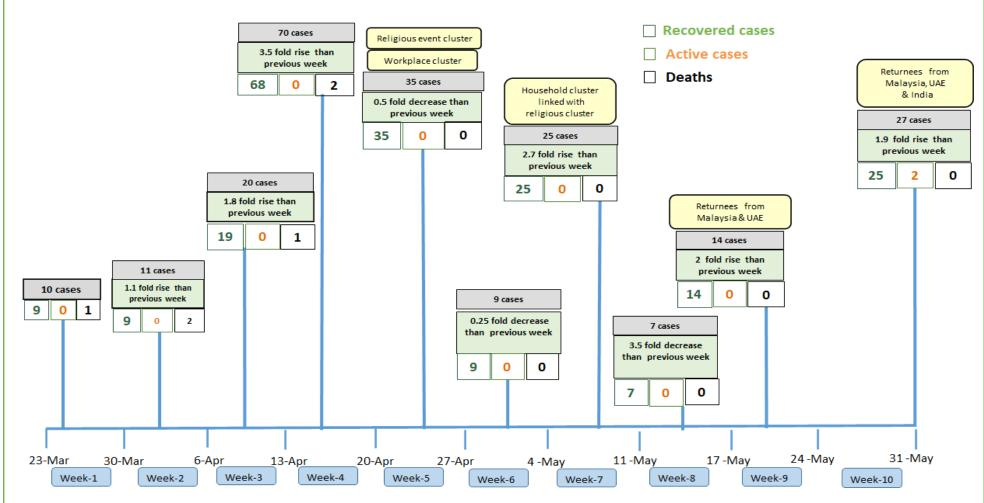
No. of Facility Quarantine sites and Quarantined people on 10.8.2020

No.	State/Region	PUI	No.	State/Region	No. of facilities	Total no. of quarantine
1	Yangon	3477	1	Yangon	63	4071
2	Mandalay	1448	2	Mon	251	2780
3	Kayin	319	3	Bago	196	2639
4	Mon	286	4	Kayin	364	2505
5	Shan (N)	249	5	Tanintharyi	189	1722
6	Magway	222	6	Magway	407	1216
7	Bago	181	7	Sagaing	168	983
8	Shan (E)	127	8	Mandalay	60	963
9	Shan (S)	104	9	Rakhine	236	673
10	Ayeyarwaddy	102	10	Ayeyarwaddy	150	645
11	Sagaing	90	11	Shan South	85	582
12	Kayah	81	12	Kachin	111	467
13	Thanintharyi	76	13	Naypyitaw	2	322
14	Rakhine	69	14	Shan North	268	96
15	Naypyitaw	65	15	Kayah	18	91
16	Kachin	43	16	Chin	19	68
17	Chin	30	17	Shan East	7	47
Total		6,969	Total		2,594	19,870



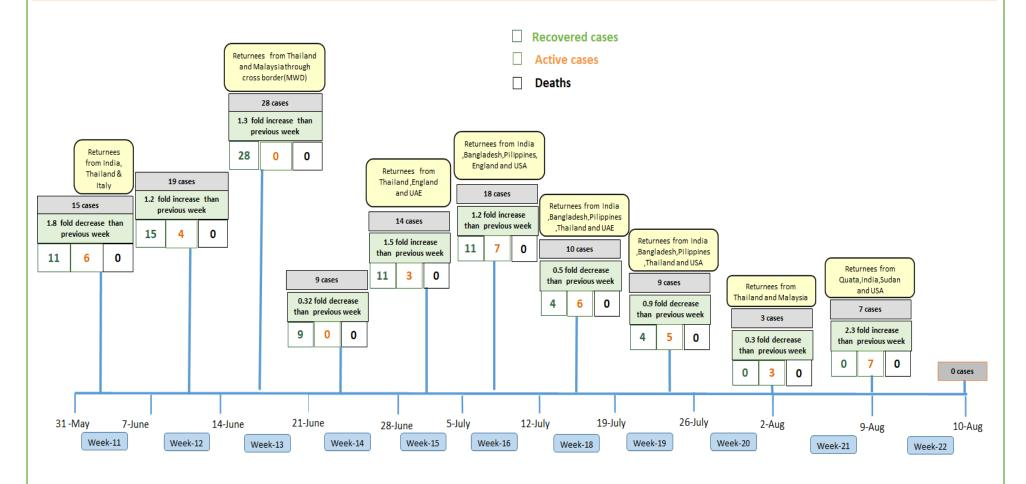


Summary of new confirmed cases detection after first two cases (as of 10.8.2020)



- Confirmed cases were detected as a peak in the 4th week after first confirmed cases due to the religious event cluster.
- Confirmed cases were decreased but still raised than the first 3 weeks due to the religious event cluster and workplace cluster.
- There were an increased in numbers of cases in the 7th week after the first two cases due to the household cluster linked with a religious cluster.
- Confirmed cases were detected by a nearly two-fold rise in the 9th and 10th weeks after the first two cases because of returnees coming back by relief flights.

Summary of new confirmed cases detection after first two cases (as of 10.8.2020)



- Confirmed cases were detected as a peak in the 4th week after first confirmed cases due to the religious event cluster.
- Confirmed cases were decreased but still raised than the first 3 weeks due to the religious event cluster and workplace cluster.
- There were an increased in numbers of cases in the 7th week after the first two cases due to the household cluster linked with a religious cluster.
- Confirmed cases were detected by a nearly two-fold rise in the 9th and 10th weeks after the first two cases because of returnees coming back by relief flights.

Timeline of Preparedness and Response to COVID-19 in Myanmar (as of 10.8.2020)

