

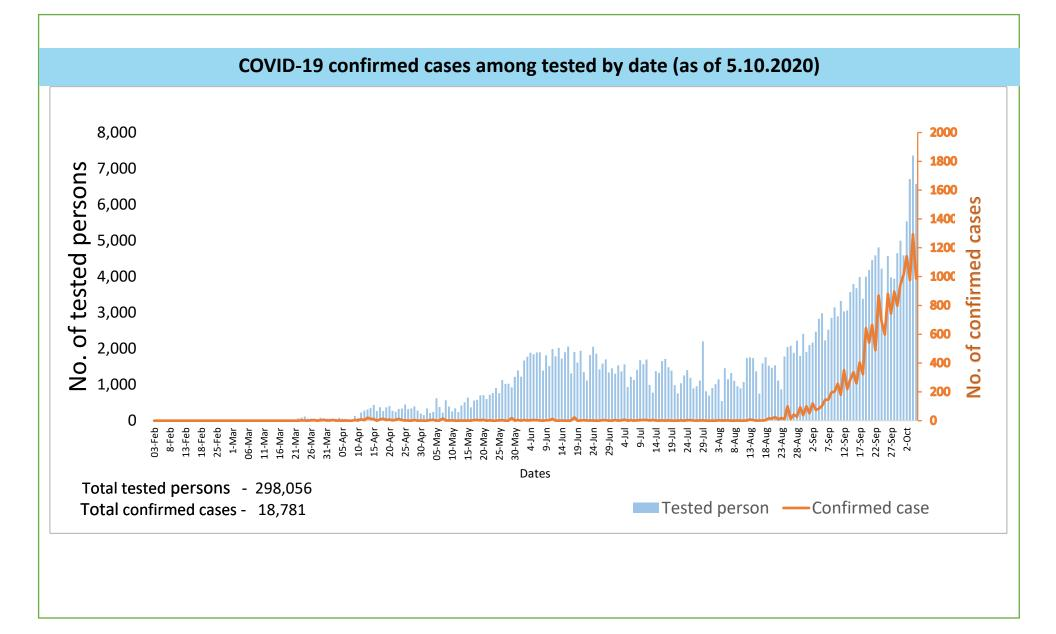
Summary of current situation						
Туре	New (4.10.2020-5.10.2020)	Total (on 5.10.2020)				
Suspected and Person Under Investigation (PUI)	534	1,839				
Hospital Quarantine	31	402				
Facility Quarantine	2,607	43,509				

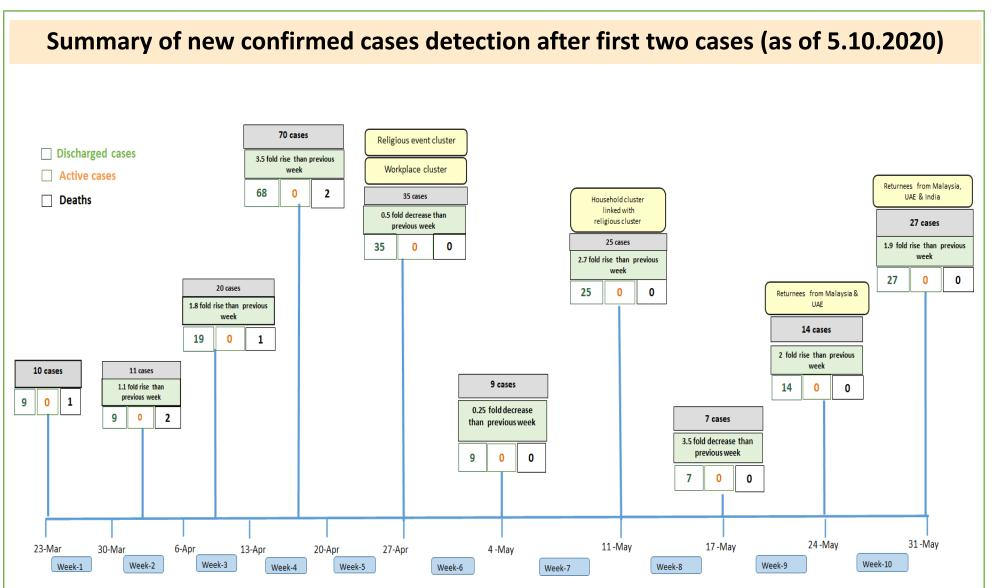
Person under Investigation (PUI) by State/Region hospitals (31.1.2020 – 5.10.2020) n= 18,524

No. of Facility Quarantine sites and Quarantined people on 5.10.2020

No.	State/Region	PUI	No.	State/Region	No. of facilities	Total no. of quarantine
1	Yangon	11956	1	Bago	1071	7506
2	Mandalay	2555	2	Ayeyarwaddy	1143	6205
3	Mon	736	3	Magway	603	4347
4	Kayin	488	4	Yangon	87	4274
5	Magway	419	5	Sagaing	665	4271
6	Rakhine	391	6	Kachin	282	3547
7	Вадо	358	7	Mandalay	371	2857
8	Ayeyarwaddy	351	8	Mon	93	2156
9	Shan (N)	344	9	Kayin	314	1928
10	Thanintharyi	153	10	Shan South	122	1403
11	Shan (S)	151	11	Rakhine	275	1344
12	Shan (E)	148	12	Tanintharyi	153	1033
13	Sagaing	137	13	Shan North	395	958
14	Naypyitaw	108	14	Naypyitaw	11	826
15	Kayah	87	15	Chin	31	374
16	Kachin	86	16	Kayah	12	319
17	Chin	56	17	Shan East	19	161
	Total	18,524		Total	5,647	43,509

*Facility quarantine rule changed from 21 days to 14 days on 11-9-2020 while 7 days home quarantine rule remain unchanged.



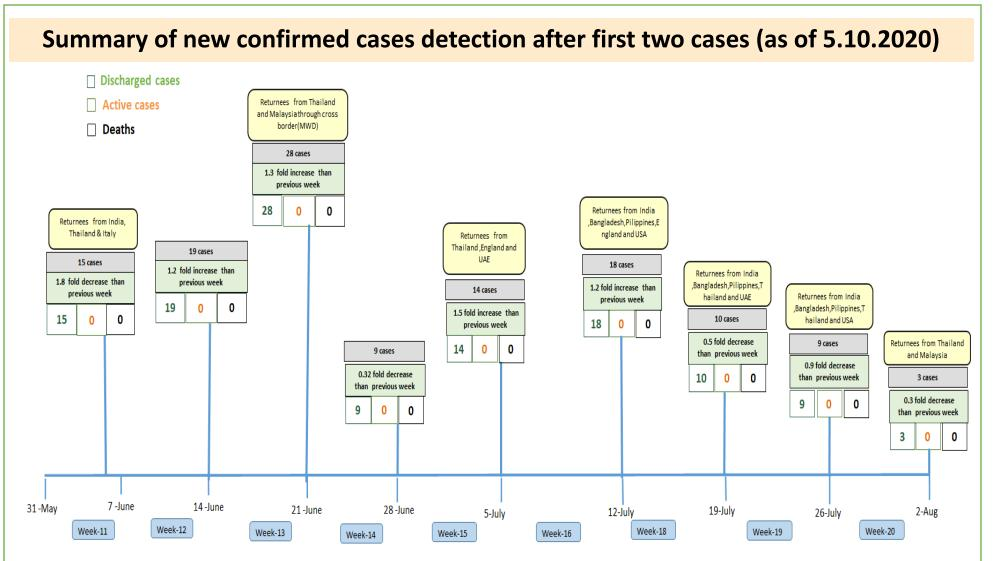


• Confirmed cases were detected as a peak in the 4th week after first confirmed cases due to the religious event cluster.

• Confirmed cases were decreased but still raised than the first 3 weeks due to the religious event cluster and workplace cluster.

• There were an increased in numbers of cases in the 7th week after the first two cases due to the household cluster linked with a religious cluster.

• Confirmed cases were detected by a nearly two-fold rise in the 9th and 10th weeks after the first two cases because of returnees coming back by relief flights.

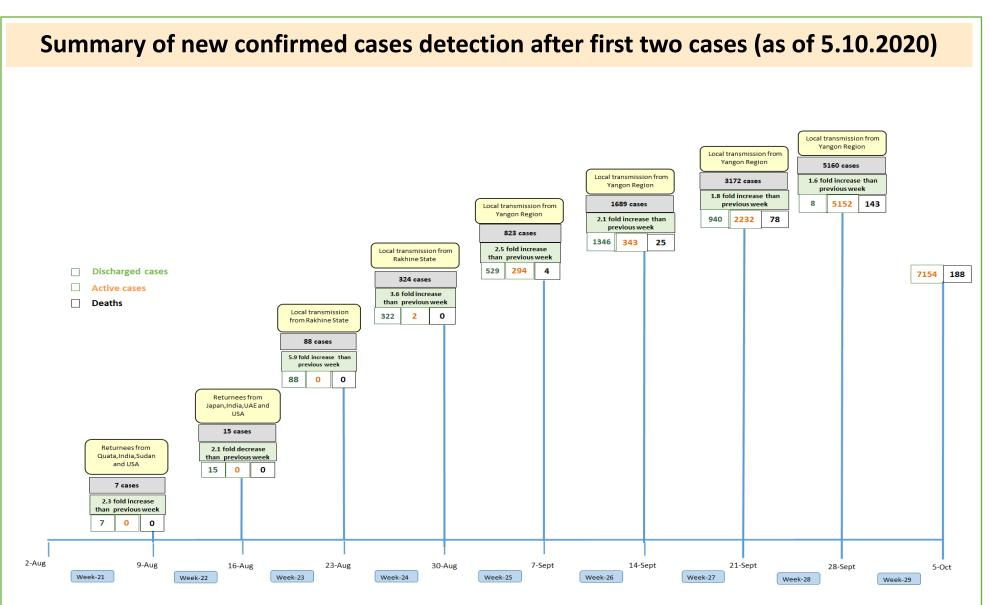


• Confirmed cases were detected as a peak in the 4th week after first confirmed cases due to the religious event cluster.

• Confirmed cases were decreased but still raised than the first 3 weeks due to the religious event cluster and workplace cluster.

• There were an increased in numbers of cases in the 7th week after the first two cases due to the household cluster linked with a religious cluster.

• Confirmed cases were detected by a nearly two-fold rise in the 9th and 10th weeks after the first two cases because of returnees coming back by relief flights.

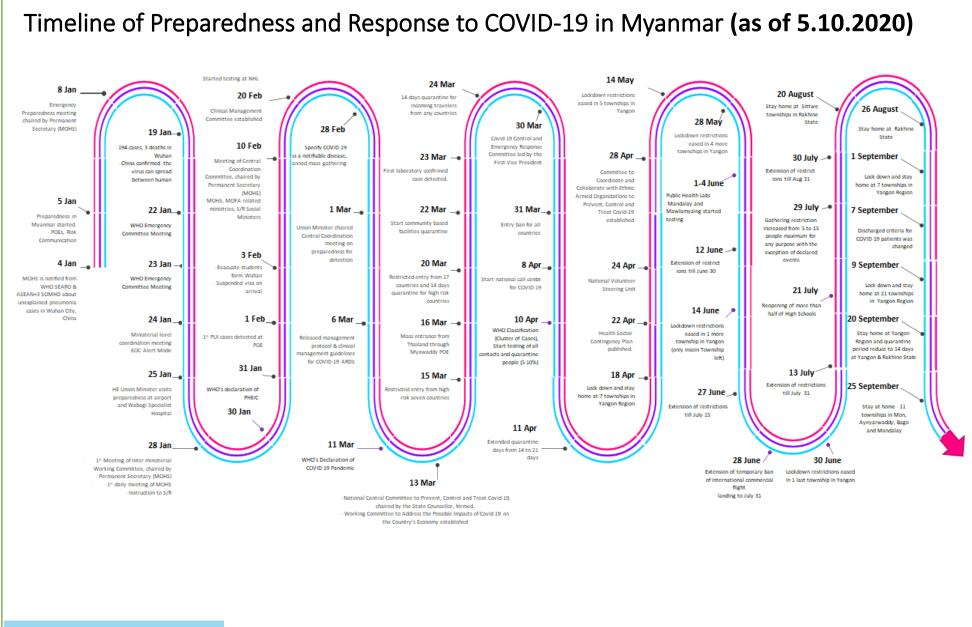


• Confirmed cases were detected as a peak in the 4th week after first confirmed cases due to the religious event cluster.

• Confirmed cases were decreased but still raised than the first 3 weeks due to the religious event cluster and workplace cluster.

• There were an increased in numbers of cases in the 7th week after the first two cases due to the household cluster linked with a religious cluster.

• Confirmed cases were detected by a nearly two-fold rise in the 9th and 10th weeks after the first two cases because of returnees coming back by relief flights.



Data source - CEU, DMS, NHL, PHL (MDY and MLM), DMR, DSGH, State and Region Health Departments

Hotline Number- 0673 420 268