

Ministry of Health and Sports (Myanmar) Department of Public Health Central Epidemiology Unit

(18 May 2020)

Situation Report - 41

Coronavirus Disease 2019 (COVID-19)

Data as reported by States and Regions by 10:00 PM MST 17 May 2020

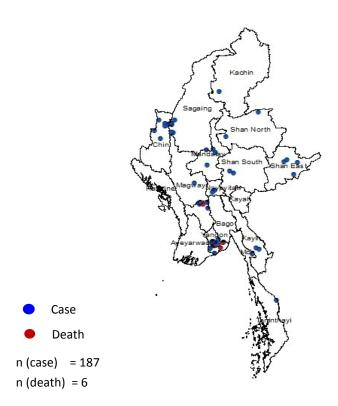
Global Situation

(according to WHO situation report - 118, data as of 14:30 MST 17 May 2020)

Confirmed cases	Deaths
4,525,497	307,395

Myanmar

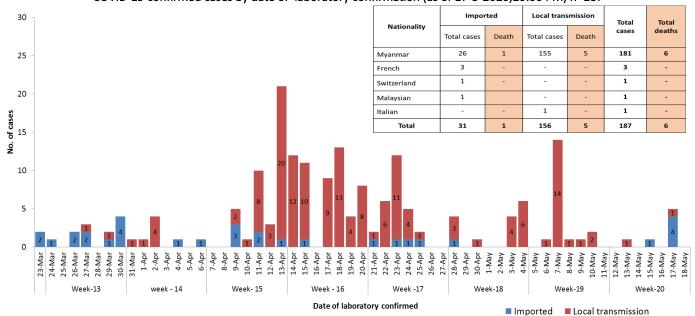
Map showing COVID-19 laboratory confirmed cases

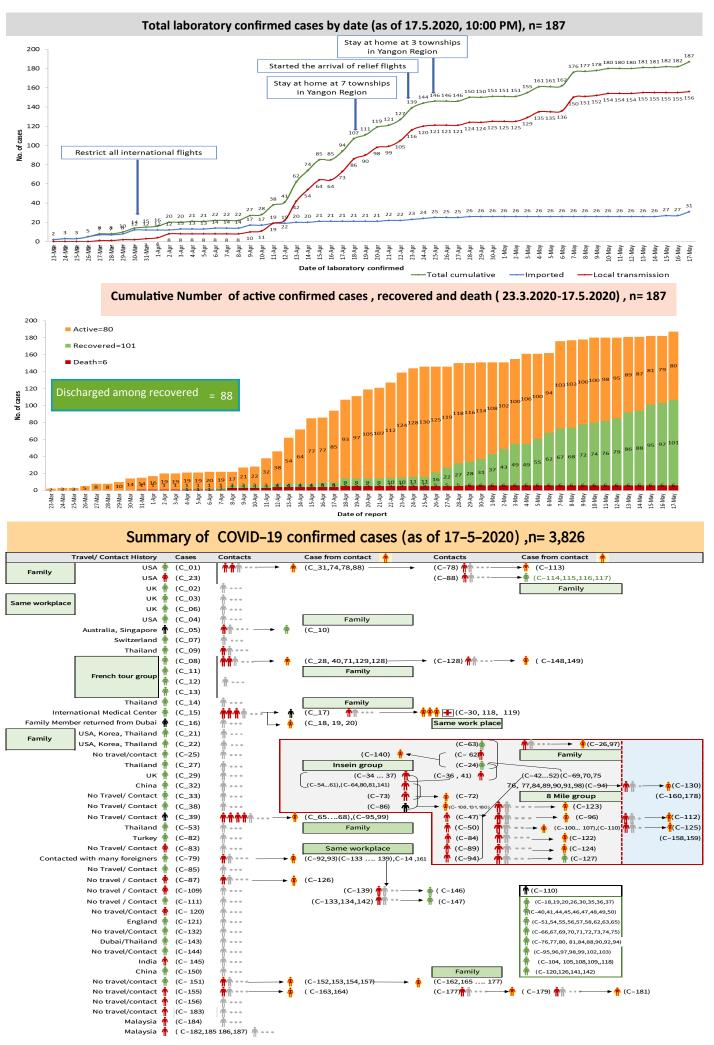


(as of 17-5-2020, 10:00 PM)						
	14,561					
_	ative	Po	ositive Recovere		overed	Deaths
14,	,374	1	.87 101		6	
No.	State/R	egion	COVID Confirme		Recovered	Deaths
1.	Yangon		148 (2	new)	76 (2 new)	5
2.	Bago		7		4	1
3.	Sagaing		7		6 (2 new)	-
4.	Chin		7		2	-
5.	Shan(East))	3		2	
6.	6. Mandalay		3		3	-
7.	Shan(South)		2	2		-
8.	Shan(Nort	h) 2			1	
9.	Naypyitaw	/	2		1	-
10.	Kayin			2 (new)		
11.	Mon		1		1	-
12.	Magway		1		1	-
13.	Kachin		1		1	-
14.	Thanintha	ryi	1 (new)		-	-
15.	Kayar		-		-	-
16.	Rakhine		-		-	-
17.	Ayeyarwa	ddy	-		-	-
	Total 187 (5 new) 101 (4 new) 6			6		

Total tested Specimen for COVID-19

COVID-19 confirmed cases by date of laboratory confirmation (as of 17-5-2020,10:00 PM) n=187





Summary of situation (16.5.2020– 17.5.2020)			
Туре	New	Total (as of 17.5.2020)	
Suspected and Person Under Investigation (PUI)	76	4,344	
Hospital Quarantine	11	64	
Facility Quarantine	2523	207847	

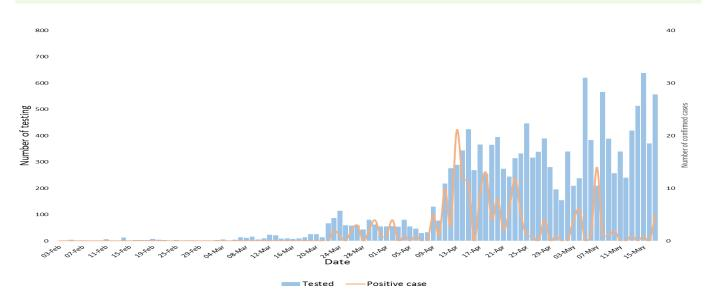
Person under Investigation (PUI) by State/Region hospitals (31.1.2020 – 17.5.2020) n= 4,344

Summary of Facility Quarantine List (as of 17.5.2020)

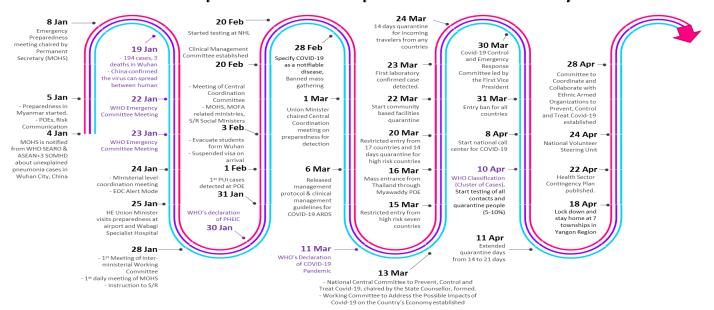
No.	State/Region	PUI
1.	Yangon	2,237
2.	Mandalay	747
3.	Shan (N)	170
4.	Bago	165
5.	Mon	153
6.	Magway	141
7.	Kayin	141
8.	Shan (E)	90
9	Ayeyarwaddy	90
10.	Shan (S)	77
11.	Sagaing	73
12.	Kayah	63
13.	Naypyitaw	58
14.	Tanintharyi 48	
15.	Rakhine	47
16.	Kachin	26
17.	Chin	18
Total		4,344

No.	State/Region	No. of facilities	Total no. of quarantine people
1.	Magway	2,830	11,427
2.	Sagaing	2,076	10,141
3.	Mandalay	1,205	7,235
4.	Ayeyarwaddy	1,645	7,019
5.	Kachin	592	6,691
6.	Rakhine	615	3,864
7.	Bago	508	3,179
8.	Shan (N)	342	2,716
9	Yangon	47	2,218
10.	Naypyitaw	19	1,128
11.	Tanintharyi	189	1,096
12.	Shan(S)	114	985
13.	Shan (E)	41	632
14.	Kayin	137	576
15.	Chin	34	412
16.	Mon	36	360
17.	Kayah	18	186
	Total	10,448	59,865

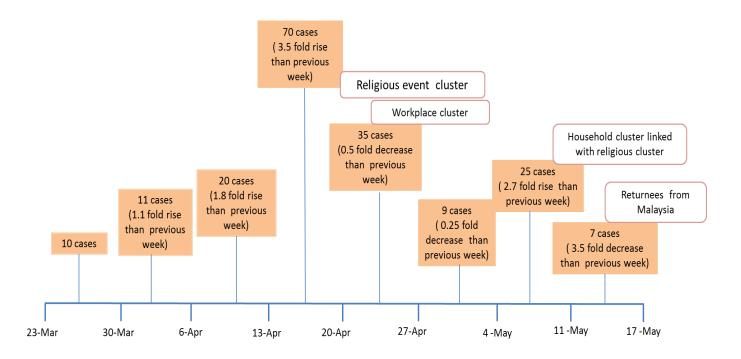
COVID-19 laboratory confirmed cases among tested (as of 17.5.2020) n (tested) = 14561, n (confirmed)= 187



Timeline of Preparedness and Response to COVID-19 in Myanmar



Summary of new confirmed cases detection after first two cases (as of 17.5.2020)



- Confirmed cases were detected as peak in the 4 th week after first confirmed cases due to religious event cluster.
- Confirmed cases were decreased but still rise other than first 3 weeks due to religious event cluster and workplace cluster.
- During week -7 after first two cases, confirmed cases were raised again due to household cluster linked with religious cluster.
- During week 8 after first two cases, imported cases were raised again due to returnees from Malaysia.